

FY 2023 Results & Corporate Updates

February 28, 2024

Agenda

- Full-Year 2023 Results and Corporate Updates
- Q&A



Samantha Du, Ph.D. Founder, Chairperson and Chief Executive Officer



Josh Smiley
President and Chief
Operating Officer



Rafael Amado, M.D.
President, Head of Global
Oncology Research and
Development



Harald Reinhart, M.D.

President, Head of
Global Development,
Neuroscience, Autoimmune and
Infectious Diseases



Yajing Chen, Ph.D. Chief Financial Officer



Zai Lab Forward-Looking Statements

These slides contain forward-looking statements relating to our strategy and plans; potential of and expectations for our business and pipeline programs; our goals, objectives, and priorities and our expectations under our growth strategy (including our expectations regarding our commercial products and launches, clinical stage products, revenue growth, CAGR, profitability and timeline to profitability, and cash flow); capital allocation and investment strategy; clinical development programs and related clinical trials; clinical trial data, data readouts, and presentations; risks and uncertainties associated with drug development, commercialization, and outreach; regulatory discussions, submissions, filings, and approvals and the timing thereof; the potential benefits, safety, and efficacy of our products and product candidates and those of our collaboration partners; the anticipated benefits and potential of investments, collaborations, and business development activities; our future financial and operating results; and financial guidance. All statements, other than statements of historical fact, included in these slides are forward-looking statements, and can be identified by words such as "aim," "anticipate," "believe," "continue," "could," "estimate," "expect," "forecast," "goal," "intend," "may," "plan," "possible," "potential," "target," "will," "would," and other similar expressions. Such statements constitute forward-looking statements within the meaning of the Private Securities Litigation Reform Act of 1995. Forward-looking statements are not guarantees or assurances of future performance. Forward-looking statements are based on our expectations and assumptions as of the date of these slides and are subject to inherent uncertainties, risks, and changes in circumstances that may differ materially from those contemplated by the forward-looking statements. We may not actually achieve the plans, carry out the intentions, or meet the expectations or projections disclosed in our forward-looking statements, and you should not place undue reliance on these forwardlooking statements. Actual results may differ materially from those indicated by forward-looking statements as a result of various important factors, including but not limited to (1) our ability to successfully commercialize and generate revenue from our approved products; (2) our ability to obtain funding for our operations and business initiatives; (3) the results of our clinical and pre-clinical development of our product candidates; (4) the content and timing of decisions made by the relevant regulatory authorities regarding regulatory approvals of our product candidates; (5) the effects of the COVID-19 pandemic on our business and results of operations; (6) risks related to doing business in China; and (7) other factors identified in our most recent annual report filed with the U.S. Securities and Exchange Commission. We anticipate that subsequent events and developments will cause our expectations and assumptions to change, and we undertake no obligation to update or revise any forward-looking statements, whether as a result of new information, future events, or otherwise, except as may be required by law. These forward-looking statements should not be relied upon as representing our views as of any date subsequent to the date of these slides being presented.

Our SEC filings can be found on our website at www.zailaboratory.com and on the SEC's website at www.SEC.gov.



Samantha Du, Ph.D.

Founder, Chairperson and Chief Executive Officer





Our Mission – Leveraging Our Strength in China and Scientific Expertise to Become A Global Biopharma Leader

2023: Another Year of Strong Execution and Paving the Way for Long Term Growth



Substantial Topline Growth



Achieve Profitability



Expand Global Pipeline

Looking Ahead

We are on track to achieve the objectives outlined in our five-year strategic plan and to position Zai Lab as a **high-growth**, **profitable** and **innovative** biotech company



Josh Smiley

President and Chief Operating Officer



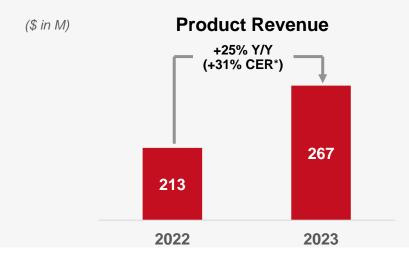


Significant Achievements in 2023



COMMERCIAL EXCELLENCE

- FY 2023 revenues grew 25% Y/Y; 31% Y/Y (CER*)
 - NRDL related sales rebates: \$13.0M in 2023 vs.
 \$5.3M in 2022
- VYVGART approval, launch and NRDL listing; Strong pre-NRDL launch w/ top hospitals
- Commercial profitability¹ achieved





PIPELINE / PRODUCT PROGRESS

√ Three NDA acceptances in China

SC efgartigimod (gMG)

SUL-DUR (ABC)²

Repotrectinib (ROS1+ NSCLC)

✓ Positive pivotal data readouts

SC efgartigimod (CIDP)

KarXT (schizophrenia)

TTFields (2L+ NSCLC)

TIVDAK (2L+ CC)

✓ Global pipeline

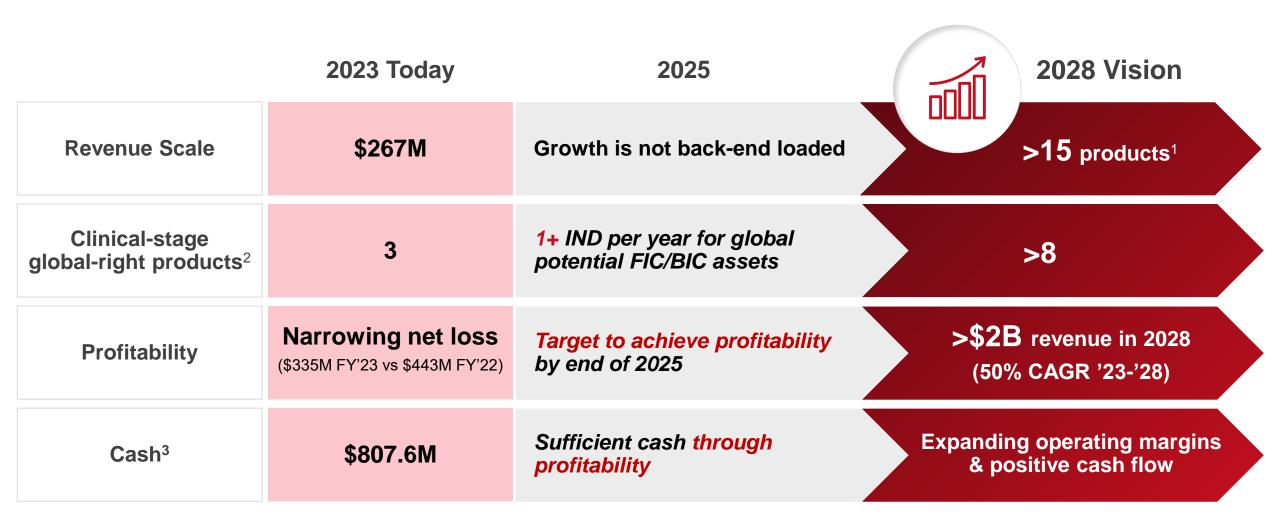
ZL-1310 (DLL3 ADC) Ph 1 initiated

ZL-1218 (CCR8) Ph 1 initiated

ZL-1102 (IL-17) Ph 2 initiating



Execution Against Our Five-Year Strategic Plan





Strong Execution in 2023 Drives Momentum into 2024

	2023	2024 Priorities
Once-daily oral Zejulo niraparib capsules 100 mg \$ 1 6 8 . 8 M (+16% Y/Y)	 Maintained leadership position in hospital sales for PARPi in OC in China in FY'23 Increased DoT in 1L ovarian cancer 	Drive growth in 1L ovarian cancer and increase DoT
(ripretinib) 50 mg tablets \$ 1 9 . 2 M (+29% Y/Y)	 Successful NRDL landing increased sales volume by nearly 380% 	 Expand hospital listing and coverage to maximize potential
NUZYRA® (omadacycline) \$21.7 M (+316% Y/Y)	 Successful NRDL landing for IV formulation increased sales volume by nearly 450% Achieved NRDL listing for tablet formulation 	 Establish NUZYRA as 1L choice Deepen market access for IV and tablet, with both being included in NRDL
S 4 7 . 0 M (-1% Y/Y)	 Increased listing in SIP¹ and number of enrollees 	Further expand SIP and accelerate growth



VYVGART: Initial Progress Encouraging

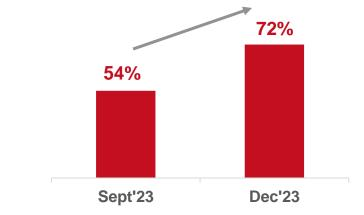




Strong Launch in Q4'23

- ✓ Top 200 target hospitals reached in-person by medical representatives¹
- ✓ Nearly all top 100 HCPs have already prescribed VYVGART¹
- ✓ Brand awareness significantly boosted in Dec'23 through 4 months' marketing campaign
 - 72% of HCPs surveyed are aware of VYVGART (up from 54%)²
- ✓ Nearly 1,000 patients treated (Sept'23 through Dec'23)

Brand Awareness (Dec'23 vs. Sept'23)





VYVGART Launch Entering 2024 With Strong Momentum



>\$70M expected in 2024

January 2024 Launch Progress

- ✓ NRDL price (\$800/vial) effective Jan 1st, 2024
- ✓ Dedicated sales representatives ~150 post-NRDL
- ✓ Hospital listing on track
- ✓ Nearly 1,000 new patients treated in January 2024 alone

Next Steps

Drive awareness and adoption

- Expand outreach to ~1,000 hospitals in 2024
- Accounting for >80% of total patient volume

Upcoming potential regulatory actions in China

- Efgartigimod SC in gMG under regulatory review
- Submission of sBLA in CIDP in 1H 2024



Rafael Amado, M.D.

President, Head of Global Oncology Research and Development





Key Progress and Milestones Across the Oncology Pipeline

Key Progress in 2023 / 2024 YTD **Key Milestones in 2024** Ph3 FORTITUDE-101, continues to enroll patients **Bemarituzumab** Accelerate the enrollment of both studies (1L FGFR2b+GC)Joined Ph3 FORTITUDE-102 study in Greater China 2L+ NSCLC: Potential China submission 2L+ NSCLC: FDA filed premarket approval **TTFields** Other indications: Pivotal readouts in 1L brain metastases application (PMA) from NSCLC (1Q'24) and in 1L pancreatic cancer (4Q'24) Updated results from the registrational TRIDENT-1 study Repotrectinib Potential approval and launch in China (ROS1+ NSCLC) NDA acceptance with priority review in China 2L+ NSCLC: Two-year follow-up data from KRYSTAL-1 study 2L+ NSCLC: Clinical data readout of Ph3 KRYSTAL-12 Adagrasib 3L+ CRC: FDA sNDA acceptance with a PDUFA date of study and China submission Jun 21st, 2024 TIVDAK Positive interim analyses of the Ph3 innovaTV-301 study Potential China submission (2L+CC)Present the preclinical data at ELCC 2023 ZL-1310 Initiated global Ph1 study (DLL3 ADC, SCLC) Potential early clinical data depending on dose escalation



Harald Reinhart, M.D.

President, Head of Global Development, Neuroscience, Autoimmune and Infectious Diseases (NSAiID)





Key Progress and Milestones Across the NSAilD Pipeline

Key Progress in 2023 / 2024 YTD

Key Milestones in 2024

Efgartigimod

- ✓ <u>CIDP</u>: Positive data readout of ADHERE study; FDA acceptance of sBLA with a PDUFA date of Jun 21st, 2024
- ✓ gMG (SC): sBLA acceptance in China

- CIDP: Potential China submission in 1H'24
- gMG (SC): Potential sBLA approval and launch in China
- <u>TED</u>: Initiate and join the global registrational study in China in 2H'24

KarXT

- Schizophrenia: FDA acceptance of Karuna NDA with a PDUFA date of Sept 26th, 2024
- <u>Schizophrenia</u>: Complete enrollment in China bridging study in 4Q'24
- <u>ADP</u>: Join the global Ph3 ADEPT-2 and ADEPT-3 studies in China in mid-24

SUL-DUR (ABC)

✓ NDA acceptance with priority review in China

Potential approval and launch in China

ZL-1102 (IL-17 Humabody, *CPP*)

- ✓ In the final stage of preparation for a global Ph2 dosefinding trial
- Initiate the global Ph2 study in mid-24



Yajing Chen, Ph.D. Chief Financial Officer





Non-GAAP Measures

- In addition to results presented in accordance with GAAP, management has chosen to disclose revenue and growth rates that have been adjusted to exclude
 the impact of changes due to the translation of foreign currencies into U.S. dollars for the periods presented. These CER adjusted numbers are non-GAAP
 measures.
- We believe that these non-GAAP measures are important for an understanding of the performance of our business operations and financial results and are
 useful to investors as they provide an additional perspective on trends.
- As changes in exchange rates are an important factor in understanding period-to-period comparisons, management believes the presentation of certain results on a constant currency basis in addition to reported GAAP results helps improve investors' ability to understand its operating results and evaluate its performance in comparison to prior periods. Constant currency information compares results between periods as if exchange rates had remained constant period over period.
- Although we believe the non-GAAP financial measures enhance investors' understanding of our business and performance, these non-GAAP financial
 measures should not be considered an exclusive alternative to accompanying GAAP financial measures.

Non-GAAP Measures Reconciliation

(In millions of \$)

	2022	2023	Y/Y %	Y/Y % (CER)*	4Q'22	4Q'23	Y/Y %	Y/Y % (CER)*
Product revenue, net	212.7	266.7	25 %	31 %	62.0	65.8	6 %	7 %
Loss from operations	(404.4)	(366.6)	(9)%	(7)%	(97.3)	(124.0)	27 %	27 %

^{*} The growth rates at constant exchange rates (CER) were calculated assuming the same foreign currency exchange rates were in effect for the current and prior year periods.



Strong Double-Digit Growth with Increasing Contribution from New Launches

2023 PRODUCT REVENUE

\$266.7M

(**+25%** Y/Y, **+31%** Y/Y CER*)

- Driven by increased sales volumes and the launch of VYVGART
- Partially offset by an increase in sales rebates in connection with NRDL listings

	2022	2023	4Q'22	4Q'23
Product Revenue	212.7	266.7	62.0	65.8
Y/Y %		25%		6%
Y/Y % (CER)*		31%		7%
NRDL related rebates ¹	5.3	13.0	0.0	7.8



Driving Topline Growth through Strong Commercial Execution



\$168.8M (+16% Y/Y)

- Continued to be the leading PARPi in hospital sales for OC in China in its third year on the NRDL
- Driven by increased hospital sales in 1L OC and DoT improvement
- Partially offset by sales rebates in connection with its renewal in the NRDL¹



\$10.0 M (vs. nil in 2022)

- Launched for gMG in China in September 2023
- Partially offset by sales rebates in connection with first-time NRDL listing¹



\$47.0 M (-1% Y/Y)

- Continued growth in supplemental insurance coverage
- Partially offset by the effects of industry-wide anti-corruption efforts in 2H'23



\$19.2M (+29% Y/Y)

- Driven by the NRDL inclusion in 1Q'23
- Partially offset by sales rebates in connection with the NRDL listing¹



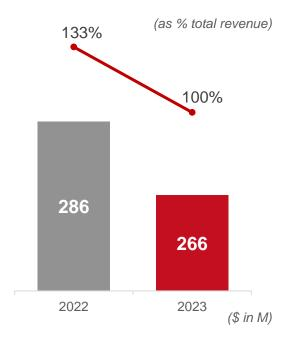
\$21.7 M (+316% Y/Y)

- Driven by the NRDL inclusion in 1Q'23
- Partially offset by sales rebates in connection with the NRDL listings¹



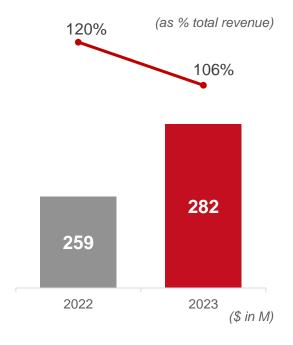
Increased Operational Efficiencies

R&D EXPENSES



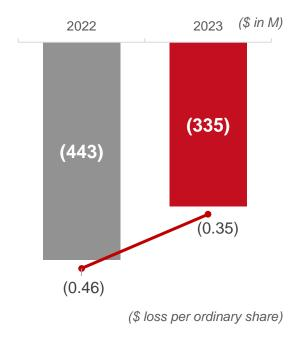
Decrease was primarily due to decreased upfront and milestone payments for our license and collaboration agreements

SG&A EXPENSES



 Increase was primarily due to higher general selling expenses related to commercial operations to support the launch of VYVGART

NET LOSS



 Decrease was primarily due to product revenue growing faster than net operating expenses, increased interest income and decreased foreign currency loss



Path to Profitability with Sufficient Cash

CASH POSITION¹

\$807.6M

as of December 31, 2023 (vs. \$1.0Bn as of December 31, 2022)

CORPORATE PROFITABILITY

Targeted by end of 2025

PAVING THE WAY FOR LONG-TERM GROWTH

SUBSTANTIAL TOPLINE GROWTH

ACHIEVE PROFITABILITY

BUILD GLOBAL PIPELINE



Q&A



Samantha Du, Ph.D.
Founder,
Chairperson and Chief
Executive Officer



Josh Smiley
President and
Chief Operating
Officer



Rafael Amado, M.D.
President, Head of
Global Oncology
R&D



Harald Reinhart, M.D.

President, Head of
Global Development,
Neuroscience,
Autoimmune and
Infectious Diseases



Yajing Chen, Ph.D. Chief Financial Officer



Jonathan Wang
Chief Business
Officer



